

For storage of flammable liquids in containers and drums up to 200 liters inside buildings

- Whole construction tested and approved by an authorized materials testing institute as per EN 14470-1 (type 90) with a fire resistance >90 minutes
- Insulation according to DIN 4102
- Outer body made from powder-coated sheet steel in RAL 7035 - light grey, doors RAL 1007 - daffodil yellow
- Inner body made from HPL-coated sheets RAL 7035
- Stainless steel base plate Niro Rhombus
- Base sump tray acc. to WHG, with Ü-sign according to steel trough guidelines, made from 3 mm sheet steel
- Automatic thermal closing mechanism if fire occurs
 - Doors after temperature increase to ≤50°C and
 - Inlet and outlet channels after temperature increase to 70°C (±10°C)
- DN 80 ventilation connection for exhaust air extraction on cabinet roof
- Operation complies with TRbF 20-L (approved even without exhaust air connection)
- Ground connection in accordance with BGR 132 (avoidance of sources of ignition)
- Marking according to EN 14470-1 / TRbF 20, Annex L / ISO 3864
- Doors with cylinder lock (simultaneous closing)
- Door inside clearance width 1310 mm
- Internal emergency opening device
- 1 x ground clamp as standard (for active storage)



Suitable for installation directly at workplace !









Socle, Art. No. B80-2714-A





with removable panel



emergency opening device




Steel troug guidelines 2011 - 09 TūV-Nord systems

For storage of flammable liquids of max. 2 standing 200 liter drums inside buildings

- Base sump tray acc. to WHG, made from 3 mm sheet steel with grid; with Ü-sign according to steel trough guidelines,
 - Version 1 with base socles (for transport by fork-lift trucks, etc.), easily removable,
 - Version 2 without base socles
- Painted in RAL 7035 light grey
- Sump capacity 220 liters



SiS-FAS Type 90 / 1550-EW, Article No. B80-2851-A





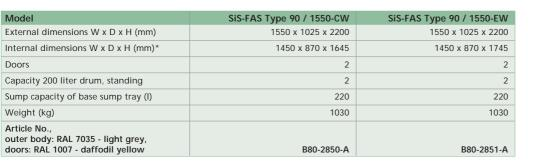
Generous door clearances for easy and convenient euro-pallet handling.



SiS-FAS Type 90 / 1550-CW, Article No. B80-2850-A



SiS-FAS Type 90 / 1550-CW, Article No. B80-2850-A, with optional grid for storing small containers



* from upper edge of base sump tray

| Accessories | Article No. |
|---|-------------|
| Grid, max. load 75 kg | B80-2852-A |
| PE-insert for base sump tray, for storage of aggressive media | B80-2853-A |
| Socle, tested acc. to type 90 cabinets W x D x H (mm) = 1550 x 1025 x 113 | B80-2714-A |





For horizontal storage of flammable liquids of max. 9 x 60 liter steel drums inside buildings

- Base sump tray acc. to WHG, made from 3 mm sheet steel, painted in RAL 7035 - light grey, with Ü-sign according to steel trough guidelines
- Sump capacity 220 liters
- With grid support projecting in front of shelving rack
- All shelving fittings galvanized
- Storage for up to 9 x 60 liter steel drums is possible, alternatively grid storage levels for storing small containers
- Storage levels height-adjustable at 25 mm intervals
- Max. load per storage level 200 kg



SiS-FAS Type 90 / 1550-660 GR, Article No. B80-2855-A




Accessory

124

Extraction fans please see page 140!







SiS-FAS Type 90 / 1550-960, Article No. B80-2854-A



SiS-FAS Type 90 / 1550-360 GR, Article No. B80-2856-A

| Model | SiS-FAS Type 90 / 1550-960 | SiS-FAS Type 90 / 1550-660 GR | SiS-FAS Type 90 / 1550-360 GR |
|--|----------------------------|-------------------------------|-------------------------------|
| External dimensions W x D x H (mm) | 1550 x 1025 x 2200 | 1550 x 1025 x 2200 | 1550 x 1025 x 2200 |
| Internal dimensions W x D x H (mm)* | 1450 x 870 x 1745 | 1450 x 870 x 1745 | 1450 x 870 x 1745 |
| Doors | 2 | 2 | 2 |
| Capacity 60 liter steel drum, horizontal | 9 | 6 | 3 |
| No. of grids for storing small containers | - | 1 | 2 |
| Sump capacity of base sump tray (I) | 220 | 220 | 220 |
| Weight (kg) | 1040 | 1040 | 1040 |
| Article No., outer body: RAL 7035 - light grey, doors: RAL 1007 - daffodil yellow | B80-2854-A | B80-2855-A | B80-2856-A |

Article No.

B80-2714-A

* from upper edge of base sump tray



store LAB

For storage of flammable liquids in small containers inside buildings

- Base sump tray acc. to WHG, made from 3 mm sheet steel, galvanized, with Ü-sign according to steel trough guidelines
- Sump capacity 80 liters
- All shelving fittings galvanized
- Max. load per storage level 200 kg with uniformly distributed load
- Storage levels height-adjustable at 25 mm intervals

SiS-FAS Type 90 / 1550 KG-GR is used wherever other safety cabinets cannot provide sufficient storage space.





SiS-FAS Type 90 / 1550 KG-GR, Article No. B80-2857-A



emergency opening device



| Model | SiS-FAS Type 90 / 1550 KG-GR |
|--|------------------------------|
| External dimensions W x D x H (mm) | 1550 x 1025 x 2200 |
| Internal dimensions W x D x H (mm) | 1450 x 870 x 1955 |
| Doors | 2 |
| Type of lowest storage level | Base sump tray |
| Other storage levels | 4 x grid-type shelves |
| Sump capacity of base sump tray (I) | 80 |
| Weight (kg) | 1000 |
| Article No., outer body: RAL 7035 - light grey, doors: RAL 1007 - daffodil yellow | B80-2857-A |

| Accessories | Article No. |
|---|-------------|
| Additional grid storage level | B80-2858-A |
| Socle, tested acc. to type 90 cabinets W x D x H (mm) = 1550 x 1025 x 113 | B80-2714-A |



SIS-FAS TYPE 90 / 1550-1430

For storage of flammable liquids in small containers, drums and KTC / IBC indoors

- Whole construction tested by an authorized material testing institute in accordance with EN 14470-1 (type 90) with fire resistance of >90 minutes
- Insulation according to DIN 4102
- Outer body made from powder-coated sheet steel in RAL 7035 - light grey, doors RAL 1007 - daffodil yellow
- Inner body made from HPL-coated sheets RAL 7035
- Stainless steel base plate Niro Rhombus
- Base sump tray acc. to WHG, with Ü-sign according to steel trough guidelines, made from 3 mm sheet steel
- Automatic thermal closing mechanism if fire occurs
 - Doors after temperature increase to \leq 50°C and
 - Inlet and outlet channels after temperature increase to 70°C (±10°C)
- DN 80 ventilation connection for exhaust air extraction on cabinet roof
- Operation complies with TRbF 20-L (approved even without exhaust air connection)
- Ground connection in accordance with BGR 132 (avoidance of sources of ignition)
- Marking according to EN 14470-1 / TRbF 20, Annex L / ISO 3864
- Doors with cylinder lock (simultaneous closing)
- Door inside clearance width 1310 mm
- Internal emergency opening device
- 1 x ground clamp as standard (for active storage)



SiS-FAS Type 90 / 1550-1430 H, Article No. B80-2982-A



SiS-FAS Type 90 / 1550-1430, Article No. B80-2981-A, with optional grid



Socle as standard

with removable panel



SIS-FAS TYPE 90 / 1550-1430

For storage of flammable liquids concerning 4 vertical 200 liter drums, up to 4 horizontal 200 liter drums or 1 piece KTC / IBC until 1000 liters indoors

- Base sump tray acc. to WHG, made from 3 mm sheet steel with grid support, with Ü-sign according to steel trough guidelines
- Base sump tray, painted in RAL 7035 light grey with sump capacity of 220 or 1000 liters







SiS-FAS Type 90 / 1550-1430 K, Article No. B80-2983-A





| Model | SiS-FAS Type 90 / 1550-1430 | SiS-FAS Type 90 / 1550-1430 H | SiS-FAS Type 90 / 1550-1430 K |
|--|-----------------------------|-------------------------------|-------------------------------|
| External dimensions W x D x H (mm) | 1550 x 1430 x 2315 | 1550 x 1430 x 2315 | 1550 x 1430 x 2315 |
| Internal dimensions W x D x H (mm)* | 1450 x 1275 x 1761 | 1450 x 1275 x 1761 | 1450 x 1275 x 1276 |
| Doors | 2 | 2 | 2 |
| Capacity 200 liter drums (vertical) | 4 | - | 4 |
| Capacity 200 liter drums (horizontal) | - | 4 | - |
| Capacity KTC / IBC | - | - | 1 |
| Sump capacity of base sump tray (I) | 220 | 220 | 1000 |
| Weight (kg) | 1450 | 1485 | 1620 |
| Article No., outer body: RAL 7035 - light grey, doors: RAL 1007 - daffodil yellow | B80-2981-A | B80-2982-A | B80-2983-A |

* from upper edge of base sump tray

| Accessories | Article No. | Article No. | Article No. |
|--|-------------|-------------|-------------|
| Grid, max. load 75 kg W x D (mm) = 1450 x 500 | B80-2852-A | | - |
| PE-insert for base sump tray, for storage of aggressive media | B80-2984-A | B80-2984-A | B80-2985-A |